ememory

Investor Presentation

eMemory Technology Inc.

December 2017

IPR Notice

All rights, titles and interests contained in this information, texts, images, figures, tables or other files herein, including, but not limited to, its ownership and the intellectual property rights, are reserved to eMemory. This information may contain privileged and confidential information. Some contents in this information can be found in Logic Non-Volatile Memory (The NVM solutions from eMemory), published in 2014. Any and all information provided herein shall not be disclosed, copied, distributed, reproduced or used in whole or in part without prior written permission of eMemory Technology Inc.

eMemory, NeoBit, NeoFuse, NeoFlash, NeoEE, NeoMTP, NeoROM, EcoBit and NeoPUF are all trademarks and/or service marks of eMemory in Taiwan and/or in other countries.

Cautionary Statement

This presentation contains forward-looking statements, which are subject to risk factors associated with semiconductor and intellectual property business. It is believed that the expectations reflected in these statements are reasonable. But they may be affected by a variety of variables, many of which are beyond our control. These variables could cause actual results or trends to differ materially which include, but are not limited to: wafer price fluctuation, actual demand, rapid technology change, delays or failures of customers' tape-outs into wafer production, our ability to negotiate, monitor and enforce agreements for the determination and payment of royalties, any bug or fault in our technology which leads to significant damage to our technology and reputation, actual or potential litigation, semiconductor industry cycle and general economic conditions. Except as required by law, eMemory undertakes no obligation to update or revise any forward-looking statements, whether as a result of new information, future events, or otherwise.

eMemory – the Embedded IP Expert

- About eMemory
- Technologies
- Financials



Key Facts

- **■** Founded 2000
- IPO 2011
- Headquartered Hsinchu Taiwan
- Over 1,300 customers worldwide

People & Innovation

- 238 employees (70% IP developers)
- Over 3,800 customer tapeouts
- Over 480 patents Issued, another 250 pending

Achievement

- The world's 7th largest IP provider
- Over 18.5 mlns of wafers shipped
- TSMC Best IP Partner Award since 2010

IP Portfolio

- NeoBit
- NeoFuse
- NeoEE
- NeoMTP
- NeoPUF
 - NeoPUF Entropy
 - NeoPUF Key Manager



Global Customers

	Foundry	IDM	Fabless
Taiwan	5	0	261
China	8	0	513
North America	1	2	242
Europe	2	1	111
Korea	3	0	71
Japan	4	8	52
Others	1	0	53

Key Facts

- Founded 2000
- IPO 2011
- HeadquarteredHsinchu Taiwan
- Over 1,300 customers worldwide

People & Innovation

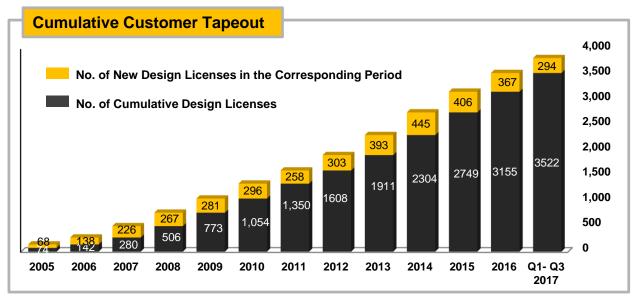
- 238 employees (70% IP developers)
- Over 3,800 customer tapeouts
- Over 480 patents Issued, another 250 pending

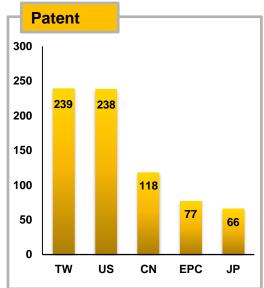
Achievement

- The world's 7th largest IP provider
- Over 18.5 mlns of wafers shipped
- TSMC Best IP Partner Award since 2010

IP Portfolio

- NeoBit
- NeoFuse
- NeoEE
- NeoMTP
- NeoPUF
 - NeoPUF Entropy
 - NeoPUF Key Manager





Key Facts

- Founded 2000
- IPO 2011
- HeadquarteredHsinchu Taiwan
- Over 1,300 customers worldwide

People & Innovation

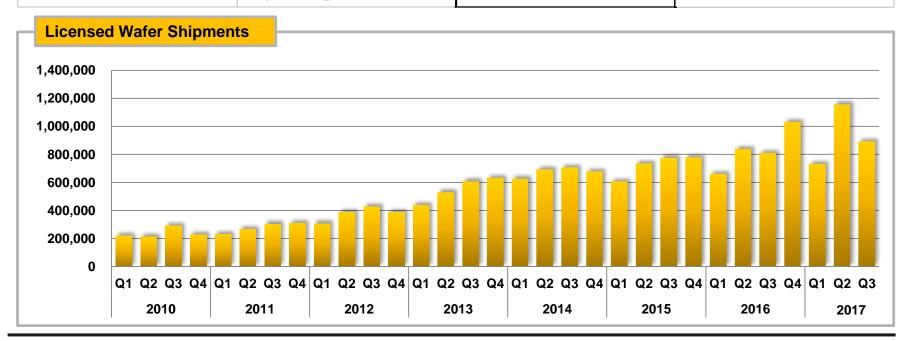
- 238 employees (70% IP developers)
- Over 3,800 customer tapeouts
- Over 480 patents Issued, another 250 pending

Achievement

- The world's 7th largest IP provider
- Over 18.5 mlns of wafers shipped
- TSMC Best IP Partner Award since 2010

IP Portfoli

- NeoBit
- NeoFuse
- NeoEE
- NeoMTP
- NeoPUF
 - NeoPUF Entropy
 - NeoPUF Key Manager



Kev Facts

- Founded 2000
- IPO 2011
- HeadquarteredHsinchu Taiwan
- Over 1,300 customers worldwide

People & Innovation

- 238 employees (70% IP developers)
- Over 3,800 customer tapeouts
- Over 480 patentsIssued, another 250 pending

Achievement

- The world's 7th largest IP provider
- Over 18.5 mlns of wafers shipped
- TSMC Best IP Partner Award since 2010

IP Portfolio

- NeoBit
- NeoFuse
- NeoEE
- NeoMTP
- NeoPUF
 - NeoPUF Entropy
 - NeoPUF Key Manager



- One-time programmable memory
- Floating gate technology
- Most widely used OTP IP



- One-time programmable memory
- Antifuse technology
- Secure storage, code protection
- 7nm technology



- Multi-time programmable memory
- Up to 1K endurance cycles
- Cost-effective



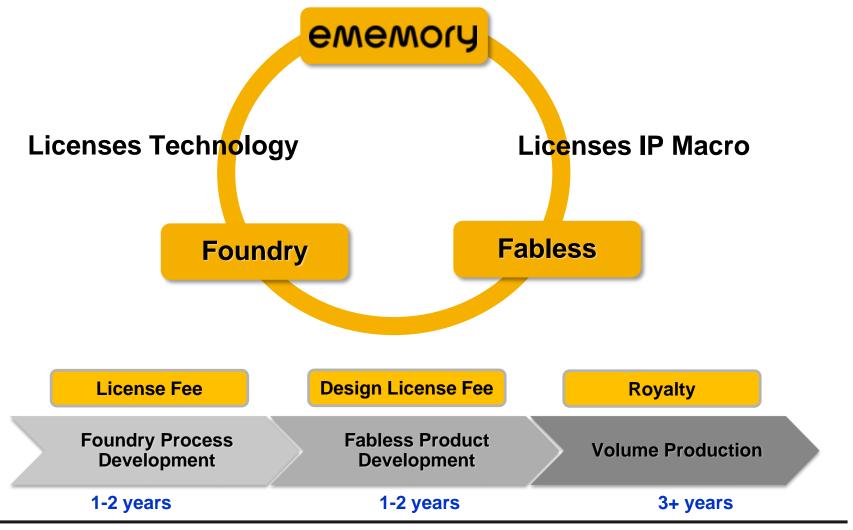
- Security solution based on PUF
- Device Unique ID & Entropy
- Enable authentication, encryption, secure boot etc.
- 7nm technology



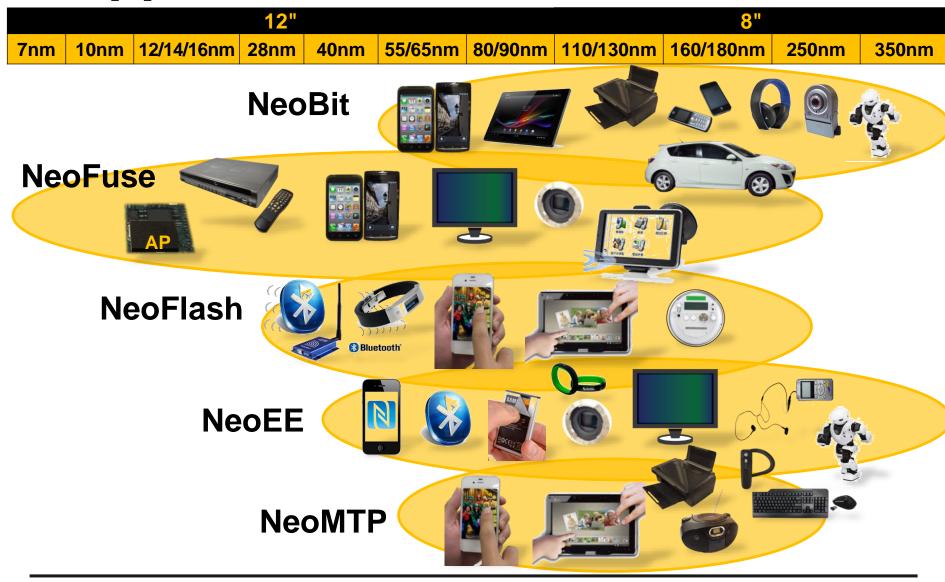
- EEPROM solution
- Low Power
- Up to over 500K endurance cycles



Business Model



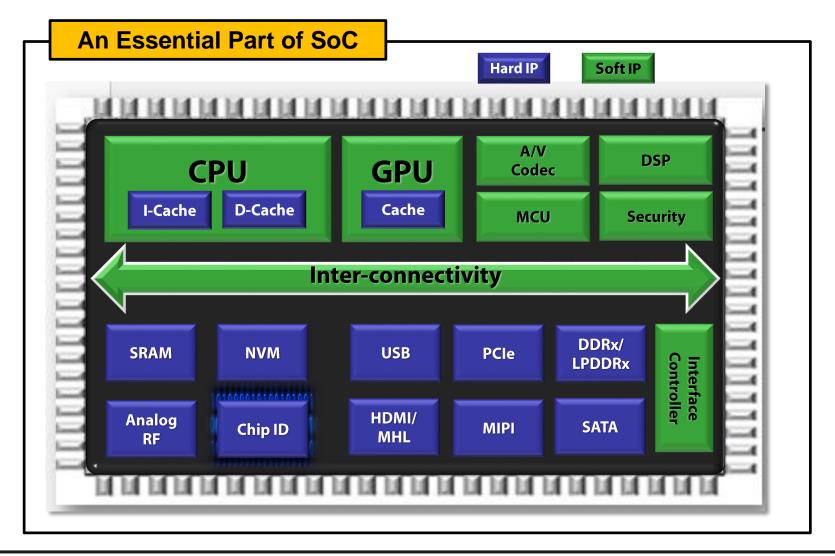
Application Markets



eMemory – the Embedded IP Expert

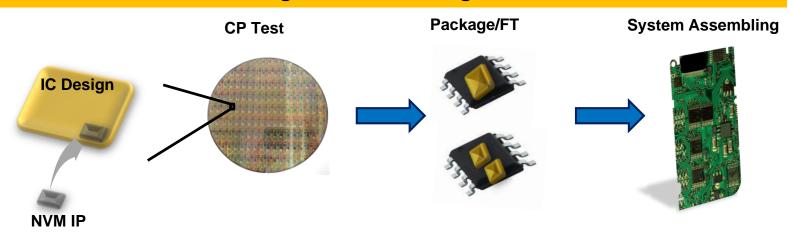
- About eMemory
- Technologies
- Financials

Embedded Memory, Embedded Chip ID



Embedded NVM

Programmable, Configurable

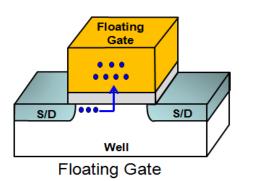


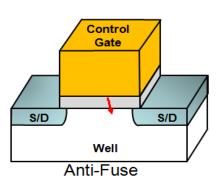
Secure Data Storage

eFuse Key: Data is easily observed



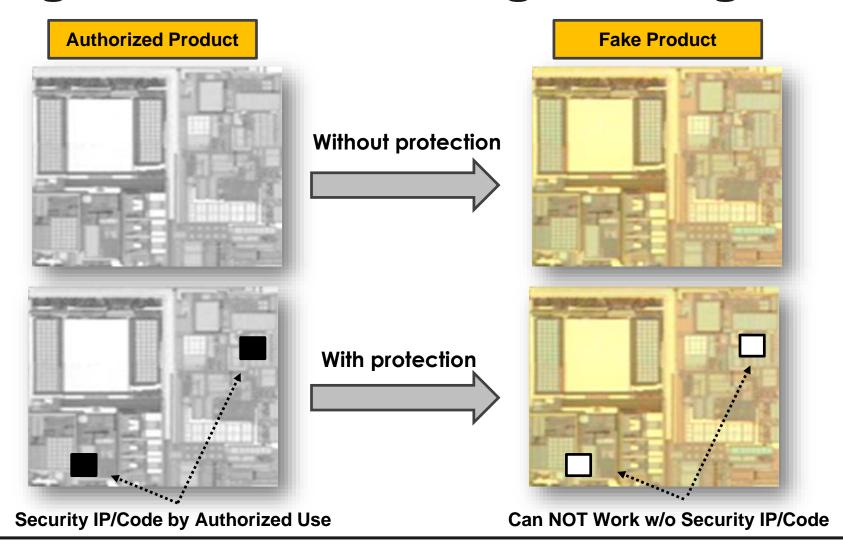
Invisible Hardware Key: Data is hard to be detected



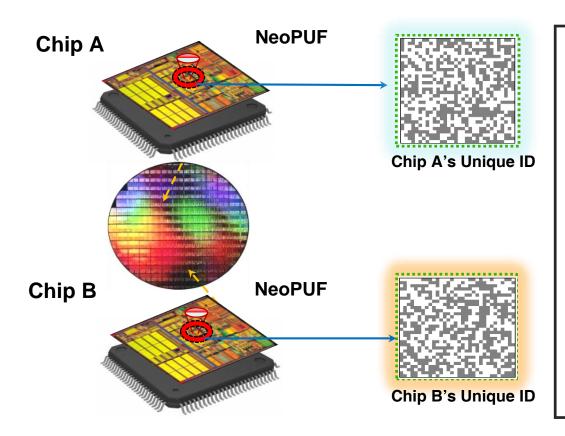


Confidential

Against Reverse-Engineering



Embedded Chip ID



Ideal for Crypto Applications

Physically Unclonable Functions

- Deep-rooted Root of Trust
 Based on uncontrollable silicon manufacturing variations
- Unclonable & Unpredictable
 Manufacturing variations cannot be controlled or replicated
- Chip-Unique
 Every Chip bears its unique
 - Chip ID
 - Entropy source

Run by Chips, Secured with Chips







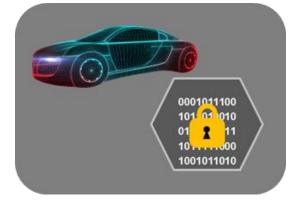
Against Counterfeiting and Hacking



Chip Vendor/OEM IP Protection



Secure IoT/IIoT
Smart Card/Smart Payment



Data Center Connected Car



eMemory – the Embedded IP Expert

- About eMemory
- Technologies
- Financials

Financial Income Statement

Amount in Thousands of NT Dollars, except margins/EPS/ROE

	Q3 2017	Q2 2017	Q3 2016	change (QoQ)	change (YoY)
Revenue	384,423	332,220	309,367	15.7%	24.3%
Gross Margin	100%	100%	100%	-	-
Operating Expenses	205,291	188,562	173,605	8.9%	18.3%
Operating Margin	46.6%	43.2%	43.9%	3.4ppts	2.7ppts
Net Income	194,062	135,610	130,299	43.1%	48.9%
Net Margin	50.5%	40.8%	42.1%	9.7ppts	8.4ppts
EPS	2.56	1.79	1.72	43.0%	48.8%
ROE	40.2%	29.6%	28.9%	10.6ppts	11.3ppts

Q3 Revenue Breakdown

Revenue (thousands of NT dollars)

K NTD	Q3 2017	Q2 2017	QoQ	Q3 2016	YoY	Q1 – Q3 2017	Q1 – Q3 2016	YoY
Licensing	101,087	134,140	-24.6%	86,712	16.6%	309,373	250,403	23.6%
Royalty	283,336	198,080	43.0%	222,655	27.3%	744,519	658,829	13.0%
Total	384,423	332,220	15.7%	309,367	24.3%	1,053,892	909,232	15.9%

Number of Licenses

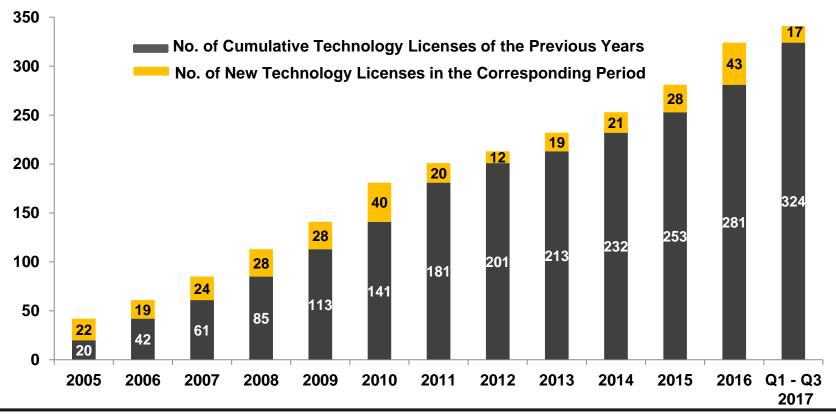
		Q3 2017	Q2 2017	2016	2015
Technolog	gy Licenses	4	8	43	28
Design Licenses	NRE	23	13	56	57
	Usage	87	77	311	349

Technology Licensing

Number of Licenses

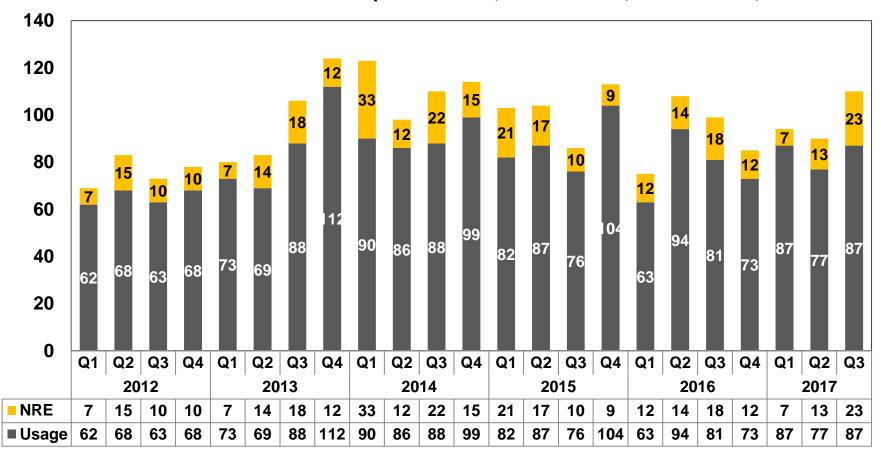
Year	2014	2015	2016	Q1- Q3 2017
License	21	28	43	17

Note: Terms (including number of process platforms and licensing fees) for each technology license are set contractually. Payments are made according to set milestones, and there are no particular seasonal factors involved.



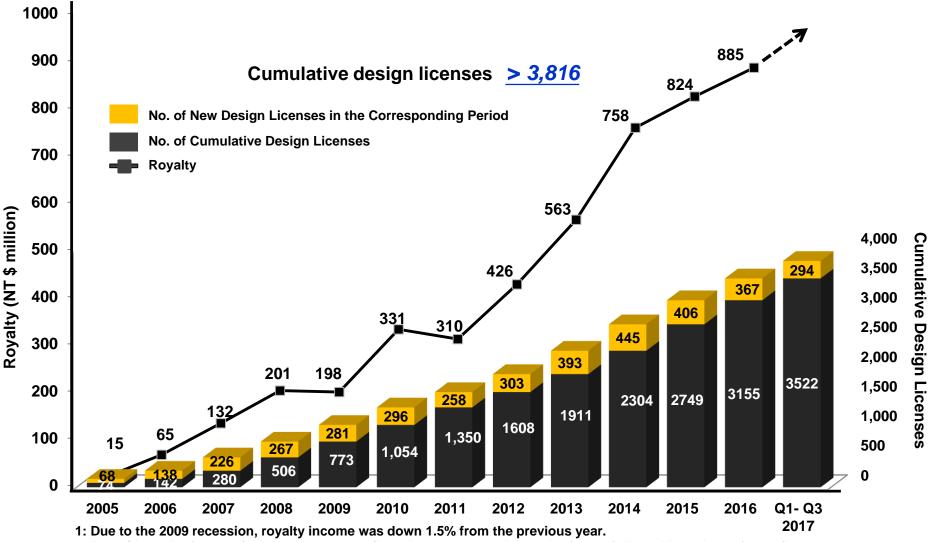
Design Licensing

- A total 294 NTO in Q1-Q3 2017 (367@2016, 406@2015, 445@2014, 393@2013)



Note*: As the applications of MCU at several foundries have gradually entered mass production, and the business model of the main foundry partner which provides green process has shifted to — eMemory licenses IP cell to the foundry for it to provide direct design service to customers — as the result, the new tape out number of MCU has been affected, but the royalty coming from IP cell usage continues to roll in. In summary, even the new tape out number of MCU is lower than before; the corresponding wafer output and royalty continue to grow.

Cumulative Licenses Drive Future Royalties



2: Prepaid royalty from a single customer contributed to 2010 annual growth of 67%, followed by a drop of 6.3% in 2011.

3: CAGR for 2009-2013 was 30%.

ememory

Embedded Wisely, Embedded Widely